# Elemental

### FLOOR PLANS

BY ELEMENTAL

#### 1 Bedroom Type A



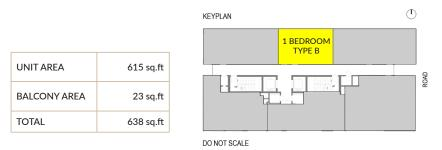




#### 1 Bedroom Type B



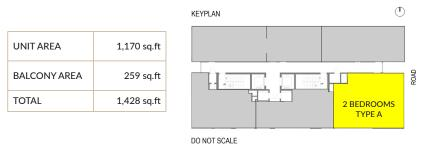




#### 2 Bedrooms Type A



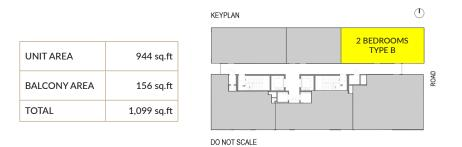




#### 2 Bedrooms Type B







#### 2 Bedrooms Type C



ROAD



		KEYPLAN	Ð
UNIT AREA	835 sq.ft	2 BEDROOMS TYPE C	
BALCONY AREA	152 sq.ft		
TOTAL	988 sq.ft		

DO NOT SCALE

#### 2 Bedrooms Type D







## Elemental 2

+971 56 821 811 sales@elementaldevelopments.ae

BY ELEMENTAL